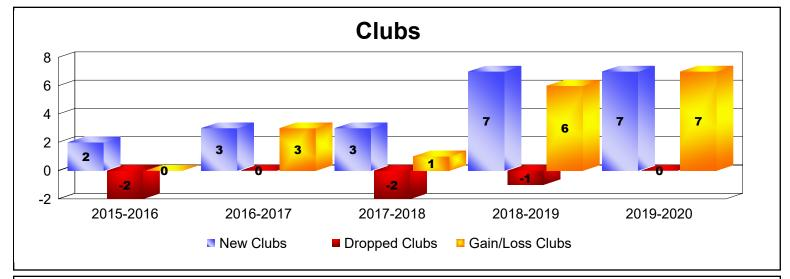
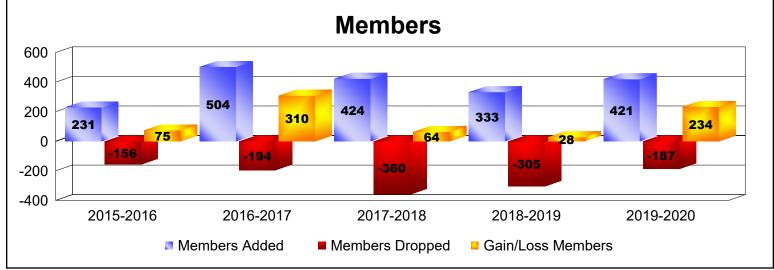
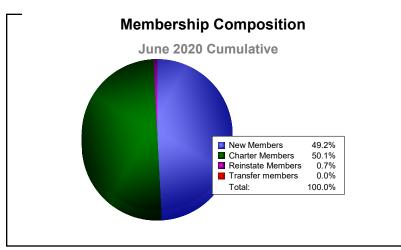
District D 6

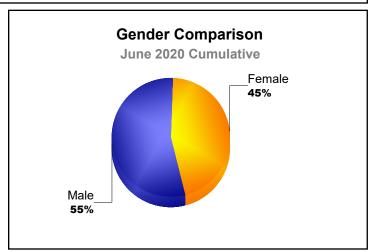
As of June 2020 Cumulative

Year	New Clubs	Dropped Clubs	Gain/ Loss Clubs	New Members	Charter Members	Reinstate Members	Transfer Members	Total Member Added	Total Members Dropped	Gain/ Loss Members
2015-2016	2	-2	0	180	46	5	0	231	-156	75
2016-2017	3	0	3	394	90	17	3	504	-194	310
2017-2018	3	-2	1	318	85	13	8	424	-360	64
2018-2019	7	-1	6	151	165	15	2	333	-305	28
2019-2020	7	0	7	207	211	3	0	421	-187	234
Average	4	-1	3	250	119	11	3	383	-240	142









MBR0065 Page 1 of 1 7/7/2020 3:47:33AM